

## Disasters Happen Are You Ready?



Turn Around

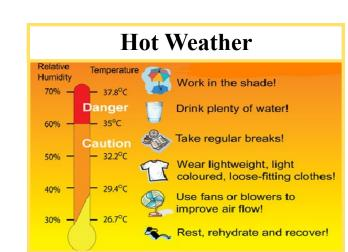
- Carry disaster kits.
- Notify everyone and leave a note, or (out-of-area contact card).
- Listen to your radio and stay informed.
- Purchase flood insurance.



- Plant ground cover on slopes to stabilize; build retaining walls.
- Purchase flood/landslide insurance.
- Learn to recognize landslide warning signs.
- During a landslide:
- if inside: stay inside and take cover under sturdy furniture.
- if outside: run to highest ground or to the nearest shelter.




- Know all your evacuation routes.
- Carry disaster kits and include important documents.
- Notify everyone and leave a note, or (out-of-area contact card).
- Listen to your radio and stay informed.
- Register to receive alert notifications from your emergency management office.




- Stay indoors, as much as possible.
- Drink plenty of fluids; keep a few bottles of water in your freezer.
- Eat more frequently, light & well-balanced meals.
- Never leave a person/pet inside a closed, parked vehicle.
- Check frequently on elderly, ill, or those who may need extra help.



- Stay away from windows and falling objects.
- If you are outside, go indoors.
- Stay away from downed power lines.
- Do not heat or cook with grills or hibachi's inside your home or an enclosed area.
- Use generators correctly.




- Purchase flashlights, lanterns, wind up radio, and batteries.
- Never burn charcoal or use a generator indoors.
- Keep refrigerator/freezer doors closed.
- Eat refrigerator foods first, freezer foods next, and canned/boxed goods last.




- Familiarize yourself with chemical hazards located at your work and home.
- Separate all chemicals so they cannot fall, break, and mix; secure heavy objects on lower shelves.
- Store flammables away from heat sources.
- If a spill happens, call 9-1-1, seal the room, and stay out.

Volcanoes/Lahars




- A poisonous gas that cannot be seen or smelled and can kill a person in minutes.
- Signs: headache, weakness, dizziness, confusion, fatigue, and nausea.
- Use generators outdoors, away from windows/doors; ensure CO detectors are installed in your home and other buildings.
- Never cook inside or try to heat your home with a gas or charcoal grill/hibachi.



- If you are inside: Drop, Cover, & Hold On protect your head and neck.
- If you are driving: stop and stay inside the vehicle until the shaking stops.
- Avoid - bridges
- buildings
- tall trees
- light poles
- DROP! COVER! HOLD ON!



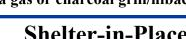



- At the beach:
- If the earth shakes...drop, cover, and hold on, then...run to high ground.
- If you hear a siren...run to high ground.
- If the ocean quickly recedes from the shoreline...run to high ground.
- Know your evacuation routes; look for the signs.



- Listen to the radio for instructions.
- If you hear a siren...move to high ground.
- Know your evacuation routes; follow the evacuation signs.
- Do not approach the eruption area.
- Close all windows and air vents if volcanic ash is falling and don't use machinery.







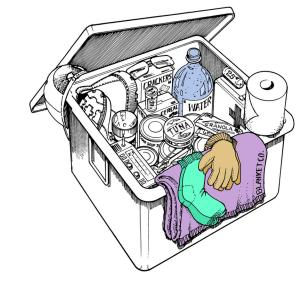
- Listen to the radio for instructions.
- Stay inside; close all windows and doors.
- Turn off ventilation systems (heating/airconditioning, fireplace dampers, etc.).
- Go into your Safe Room (seal windows, vents, doors, etc.).
- Stay in your Safe Room until told by authorities to come out.



**Washington State Emergency Management Division** www.mil.wa.gov/ emergency-management-division 253-512-7000; 1-800-562-6108

TTY/TTD: 253-512-7298

## Personal Disaster Kit



- Food: energy bars/nuts/food with high liquid
- Portable radio with extra batteries • Water: 1 gallon per person per day
- Blankets: Mylar /other
- Warm clothes/rain gear/hat/sturdy shoes
- Cell phone/charger/portable battery
- Cash in small bills (cash machines may not work) • Emergency phone numbers
- Copies of important documents
- First aid kits/special medications • Toilet paper
- Hand sanitizer/wipes • Personal/infant hygiene items
- Whistle • Flashlight/light sticks/extra batteries
- Multi-tool with can opener

## **Vehicle Safety Kit**



- Road flares
- Fire extinguisher
- Flashlight/light sticks
- Extra batteries
- Tools for vehicle
- Jumper cables
- Ice scraper
- Multi-tool
- Leather/latex gloves
- Plastic storage bags
- Map of area • Waterproof matches
- Tarps for shelter
- Shovel • Chains/cat litter for traction
- Rope/bungee cords/ratchet strap • Personal Disaster Kit